



Investor Conference

2020/12/23

Presenter: Yi-Hong Lin





1. Infos

2. Main Products

1.Corporate Introduction – Production Sites









Headquarters– Y.C.C Parts Mfg Co., Ltd. Area: 116,265 meter² Production: AM collision parts

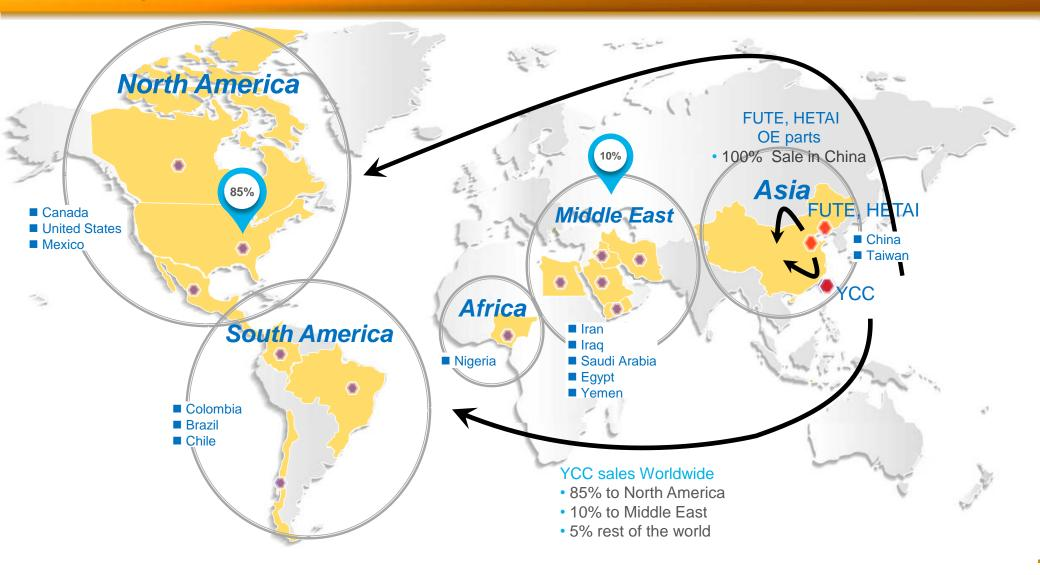
CHANGSHU FUTE AUTOMOTIVE TRIM CO.,LTD. Area: 76,953 meter² Production: OE interior trims

LIAONING HETAI AUTOMOTIVE PARTS CO.,LTD Area: 40,000 meter² Production: OE interior trims

Chang Jie Technology Co., Ltd Area: 80,180 meter² Production: Tooling development

| YCC Group Presentation

1.Corporate Introduction – Sales Territories Worldwide






Copyright © 2018 by YCC PARTS MFG CO., LTD. All right reserved.

1.Corporate Introduction – Products

Y.C.C.(AM)-Main Products





| YCC Group Presentation

1.Corporate Introduction – Products





Copyright © 2018 by YCC PARTS MFG CO., LTD. All right reserved.

1.Corporate Introduction – OE Customers





| YCC Group Presentation



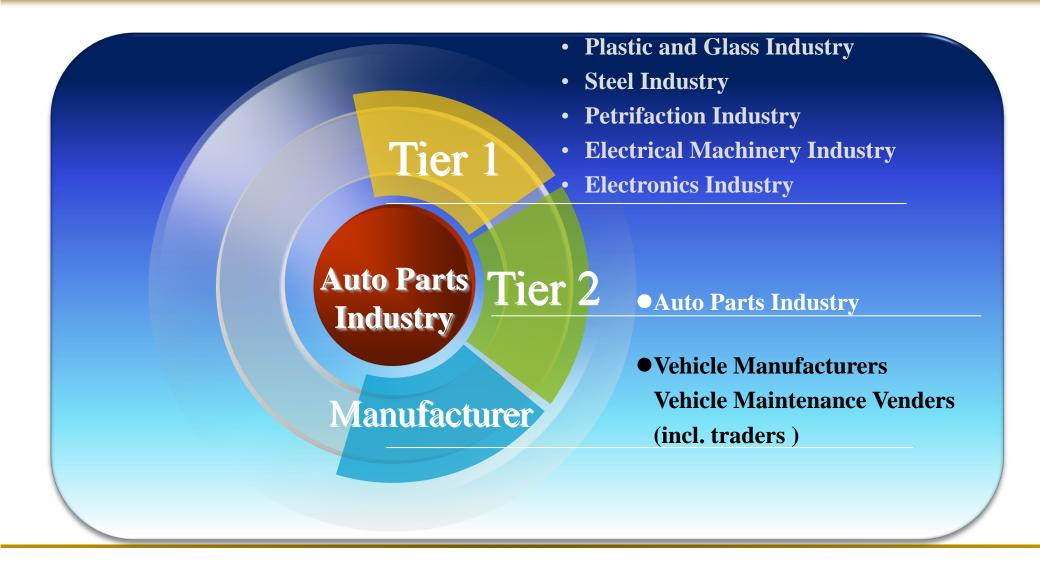
2 Industry Overview

1. Industry Chain

2. Market Status



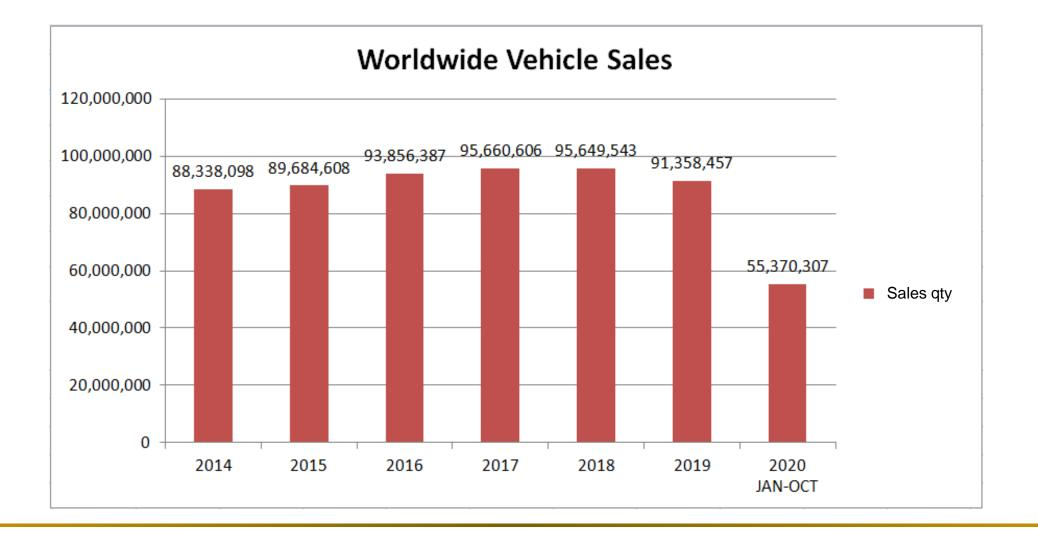
2.Industry Overview - Vehicle & Auto Parts (OE) Industry Chain





| YCC Group Presentation

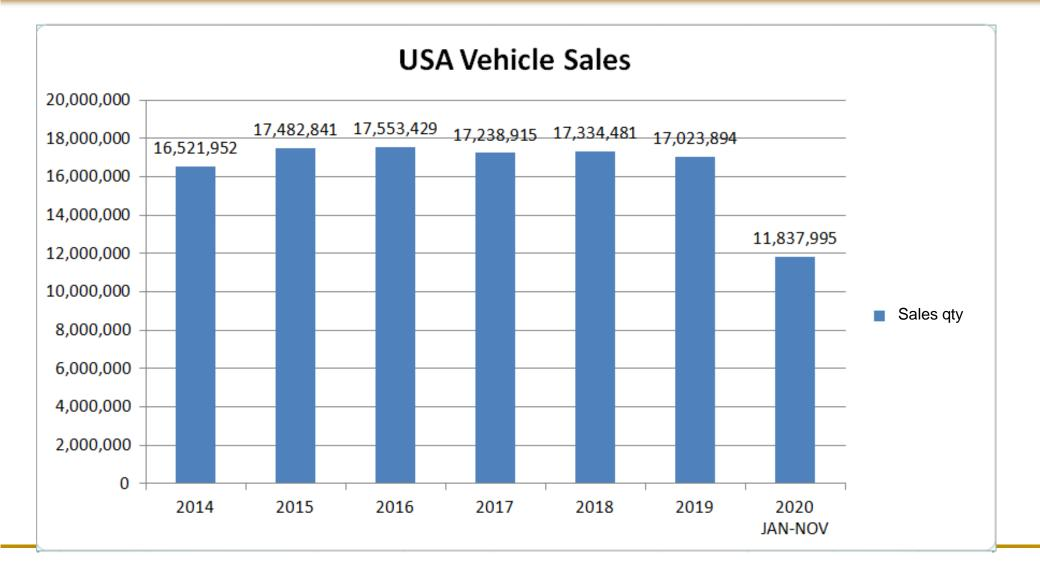
2.Industry Overview - 2014-2020 worldwide Vehicle Sales





| YCC Group Presentation

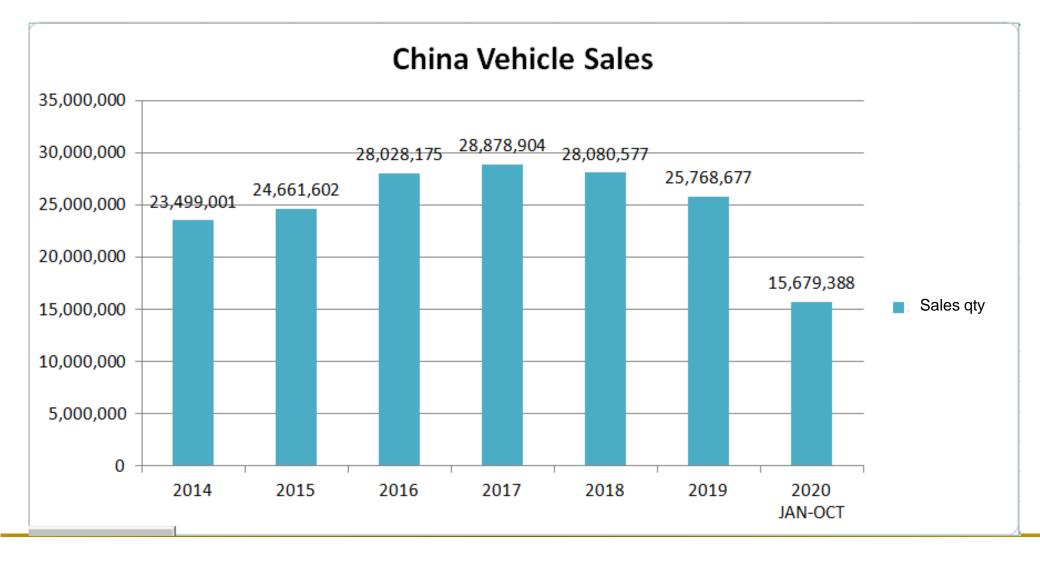
2.Industry Overview - 2014-2020 USA Vehicle Sales





Copyright © 2018 by YCC PARTS MFG CO., LTD. All right reserved.

2.Industry Overview - 2014-2020 China Vehicle Sales





Copyright © 2018 by YCC PARTS MFG CO., LTD. All right reserved.

2.Industry Overview – VIO Increasing

NUMBER OF REGISTERED VEHICLES IN US	CAR OWNERSHIP STATISTIC	INCREASE
Number of registered vehicles in US 2020 (Jan-Nov)	287.3 million	+2.8 million
Number of registered vehicles in US 2019	284.5 million	+5.2 million
Number of registered vehicles in US 2018	276.1 million	+5.7 million
Number of registered vehicles in US 2017	270.4 million	+6.4 million
Number of registered vehicles in US 2016	264.0 million	+6.1 million
Number of registered vehicles in US 2015	257.9 million	+5.3 million
Number of registered vehicles in US 2014	252.6 million	+3.7 million
Number of registered vehicles in US 2013	248.9 million	+0.2 million
Number of registered vehicles in US 2012	248.7 million	***

More chance for service and repair in the future





Copyright © 2018 by YCC PARTS MFG CO., LTD. All right reserved.



3 Corporate Performance

2. Profit History

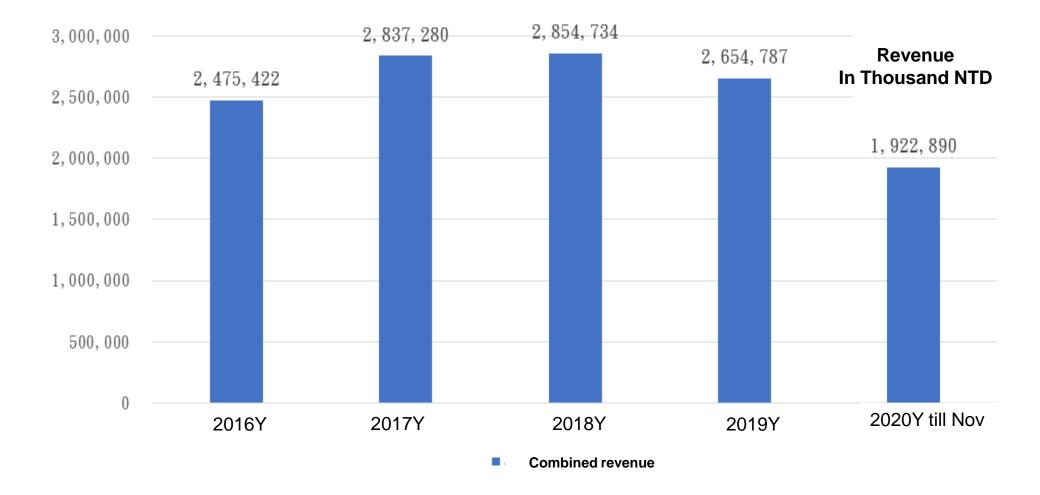
3/

Dividend Policy

Revenue History



3.Corporate Performance – Revenue





Copyright © 2018 by YCC PARTS MFG CO., LTD. All right reserved.

3.Corporate Performance – Profit

					Unit: Thousand NT
Year Items	2016Y	2017Y	2018Y	2019Y	2020Y till Q3
Sales Revenue	2, 475, 422	2, 837, 280	2, 854, 734	2, 654, 787	1, 529, 939
Gross Profit	704, 134	878, 555	746, 941	805, 086	453, 751
Gross Profit Rate	28%	31%	26%	30%	29%
Net Income	304, 510	263, 920	284, 560	372, 828	87, 261
EPS	4.13	3. 72	4.15	5. 08	1.19



| YCC Group Presentation

3.Corporate Performance – Dividend Policy

YEAR	EPS	Cash Dividend	Stock Dividend	Additional Paid in Capital Dividend	Total Dividend
2016 (Assigned by 2017)	4.13	2	X	Х	2
2017 (Assigned by 2018)	3.72	2	Х	Х	2
2018 (Assigned by 2019)	4.15	2	Х	Х	2
2019 (Assigned by 2020)	5.08	2	Х	Х	2



| YCC Group Presentation



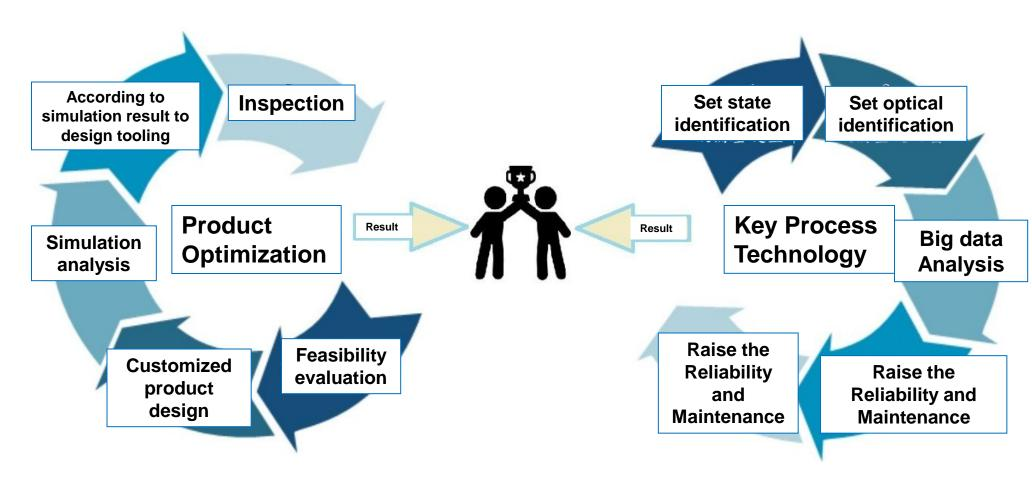
4 Research & Development

R&D Result



4. R&D center profile

Target of Medium-term, short-term

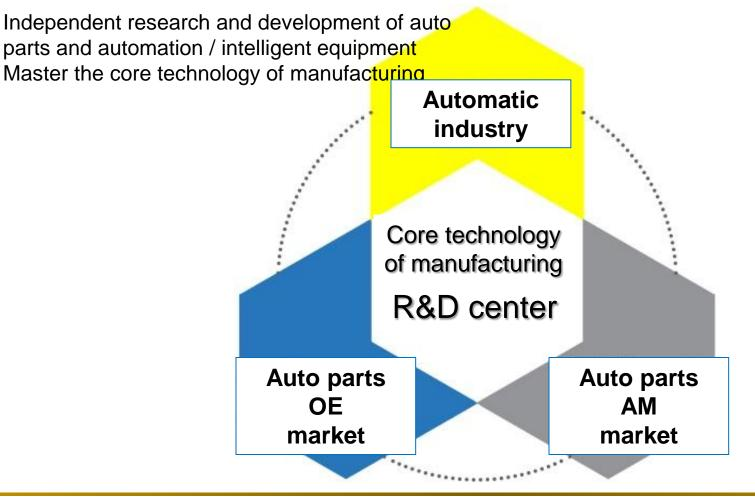




Copyright © 2018 by YCC PARTS MFG CO., LTD. All right reserved.

4. R&D center profile

R&D area layout and position





Copyright © 2018 by YCC PARTS MFG CO., LTD. All right reserved.



5. Competitive Advantages

- 1. Capable of developing plastic materials.
- 2. Automate of key processes.
- 3. Have the ability to develop mold and design automatic facility
- 4. Adequate product types to meet customer needs.
- 5. The cumulative number of mold developments has been scaled, and the industry has a high barrier to entry.



5. Competitive Advantages



Production technology:

- 1. Injection technology
- 2. Coating technology
- 3. Chroming technology
- 4. Mold technology
- 5. Automated design technology

Management technology:

- 1. Production management
- 2. Fast delivery management
- 3. Supply chain management

Marketing:

- 1. Customer development
- 2. Shipping management
- 3. Customer relationship management

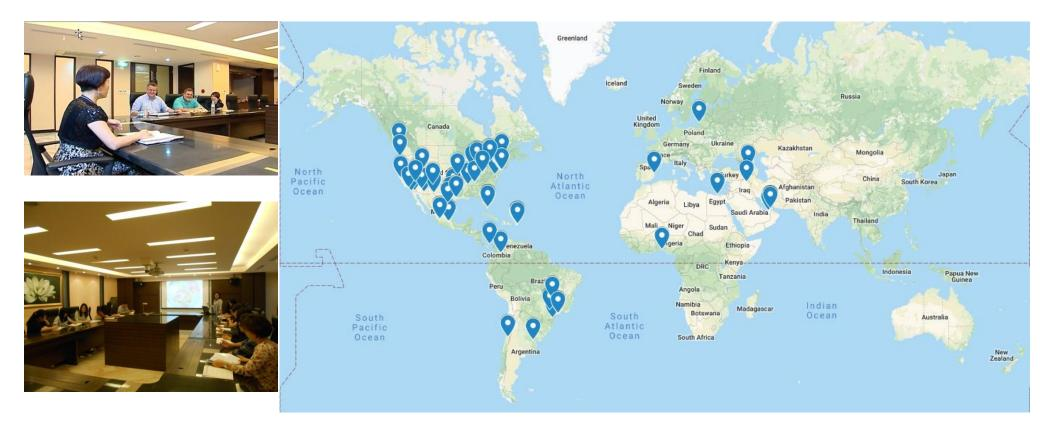




5. Competitive Advantages

Global marketing team & import partners







| YCC Group Presentation

6 Expanding strategies

- 1. Optimize Producing Process
- 2. Reduce transport manpower

3. Environment maintenance meets global trends.

4. Improve packaging efficiency

5.Established a development center to research and develop core technologies

6.Expanding strategies

- 1.Optimize Producing Process
 - laser cutting & automatic packing machine
- 2. Reduce manpower
 - AGV Car to reduce logistics manpower
 - Automatic production
- 3. Global environmental trends
 - waterborne painting process
 - Build Sewage treatment plant
- 4.Saving Cost
 - Self made high strength woven bag
- 5. Automation Production & intelligence equipment
 - Master the core technology of manufacturing









Copyright © 2018 by YCC PARTS MFG CO., LTD. All right reserved.

7.Future Plan – Goal and Vision

1. Y.C.C. Become one of the major suppliers in global automotive parts (AM & OE) market.

2. Y.C.C. Being the best choice of every customer.







Copyright © 2018 by YCC PARTS MFG CO., LTD. All right reserved.



Q&A Thank you